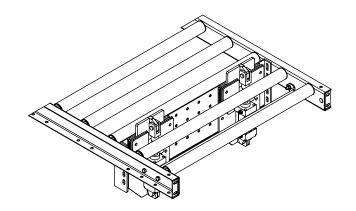
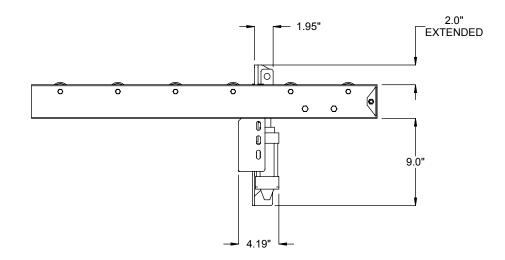
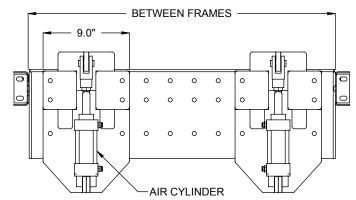
## LOAD CAPACITY: 150 LB. MAXIMUM CAPACITY USED AS A PACKAGE HANDLING STOP. CONSULT FACTORY FOR OTHER USES. NOT SUITABLE FOR SEVERE IMPACT LOADING.







SPECIFICATIONS	
BETWEEN	FRAMES: 21" - 61"
MOUNTIN	G: Escapement frame bolts on to webs of conveyor frame.
BLADE ST	<b>DP:</b> 3/8" plate connected to air cylinder.
OPERATIC	N: Extending the cylinders engages the escapement stop.
CYLINDER	<b>5:</b> Two double acting 2" bore x 2" stroke pneumatic cylinders.
at consum	<b>REMENTS:</b> <u>Standard</u> requires 30-40psi of clean, filtered, regulated air ption of approximately 0.005 cubic feet per cycle. <u>Optional</u> valve and lator/lubricator available.
FINISH: S	andard finish is OSHA safety orange powder.



Model: PUBS2 - Escapement Stop, Double Pop-up Blade Type