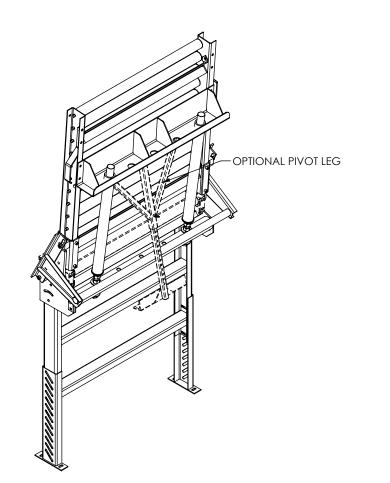
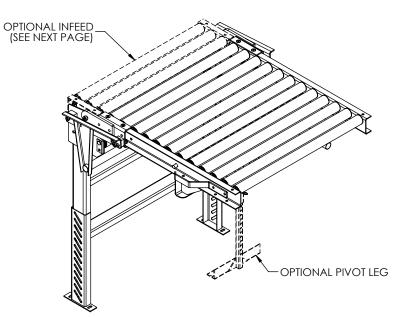


Model: HS196S - Spring Assisted Hinge Gate, Single Lane, Parcel



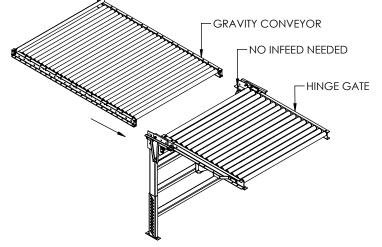


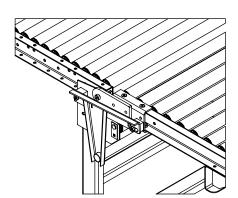


ALL PRODUCT, PRODUCT SPECIFICATIONS AND DATA ARE SUBJECT TO CHANGE WITHOUT NOTICE TO IMPROVE RELIABILITY, FUNCTION OR DESIGN OR OTHERWISE.

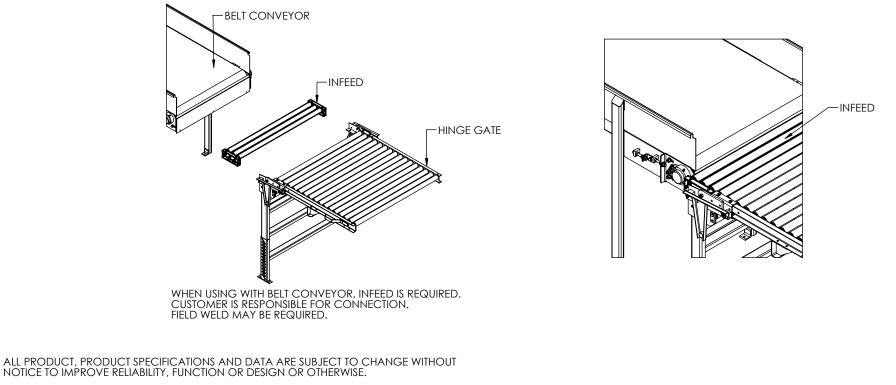
Model: HS196S - Spring Assisted Hinge Gate, Single Lane, Parcel







WHEN USING WITH GRAVITY CONVEYOR, NO INFEED IS REQUIRED.



Model: HS196S - Spring Assisted Hinge Gate, Single Lane, Parcel

